Fall 2016

PASCO COUNTY SCHOOLS

DOUBLE BRANCH ELEMENTARY

EMPLOYEE AND STUDENT SURVEY RESULTS

EMPLOYEE ENGAGEMENT

Gallup measures employee engagement based on responses to its Q^{12} survey, which consists of 12 actionable workplace elements with proven links to performance outcomes.

3.85

GRANDMEAN

"Engaged" employees work with passion and feel a profound connection to their employer. They drive innovation and move the organization forward. "Not Engaged" employees may be satisfied with their jobs, but they are not emotionally connected to their workplaces and are unlikely to devote much discretionary effort to their work. "Actively Disengaged" employees are dissatisfied with their workplaces and are likely to be spreading negativity to their coworkers.

STUDENT ENGAGEMENT

The involvement in and enthusiasm for school, reflects how well students are known and how often they get to do what they do best.

62%

ENGAGED

MISSION

"The mission of

Pasco County Schools

is to provide a world

class education for all

students."

STUDENT HOPE

The ideas and energy we have for the future drives effort, academic achievement, credits earned, and retention of students of all ages.

43%

HOPEFUL

This document contains proprietary research, copyrighted materials, and literary property of Gallup, Inc. It is for the guidance of your company's executives only and is not to be copied, quoted, published, or divulged to others outside of your organization. Gallup[®] and Q^{12®} are trademarks of Gallup, Inc. 214893599



^{*} Data suppressed due to n size

EMPLOYEE ENGAGEMENT

Overall Engagement is measured by the GrandMean, which is an average of the 12 Engagement items. The higher your score (with a maximum possible score of 5), the more engaged your fellow employees are.

YOUR SCHOOL

38%

ENGAGED NOT ENGAGED

*

*

ACTIVELY DISENGAGED

ENGAGEMENT OVERALL ITEM GRANDMEAN	YOUF CURRENT	R SCHOOL PAST	PASCO	GALLUP OVERALL DATABASE (50TH)
GRANDMEAN (out of 5)	3.85 71	3.85 78	3.86 6,648	4.06
Qoo. How satisfied are you with your organization as a place to work?	3.92	3.78	3.78	4.04
Q01. I know what is expected of me at work.	4.24	4.32	4.24	4.48
Qo2. I have the materials and equipment I need to do my work right.	3.96	3.78	3.79	4.15
Qo3. At work, I have the opportunity to do what I do best every day.	3.79	3.78	3.90	4.14
Q04. In the last seven days, I have received recognition or praise for doing good work.	3.32	3.33	3.36	3.78
Qo5. My supervisor, or someone at work, seems to care about me as a person.	4.21	↑ 3.99	4.14	4.25
Qo6. There is someone at work who encourages my development.	3.65	3.74	3.92	3.99
Q07. At work, my opinions seem to count.	3.56	3.59	3.58	3.88
Qo8. The mission or purpose of my organization makes me feel my job is important.	3.83	↓ 4.04	3.95	4.17
Q09. My associates or fellow employees are committed to doing quality work.	4.18	4.26	4.16	4.18
Q10. I have a best friend at work.	3.64	3.74	3.58	3.89
Q11. In the last six months, someone at work has talked to me about my progress.	3.77	3.58	3.72	4.13
Q12. This last year, I have had opportunities at work to learn and grow.	4.04	4.03	4.05	4.17

⁻ No data available

^{*} Data suppressed due to n size

[•] Item data not shown if n < 5. Workgroup data not shown to protect confidentiality.

^{↑↓} Meaningful growth or decline (0.20 mean change)

EMPLOYEE ENGAGEMENT (CONTINUED)

YOUR SCHOOL

38%

^

*

ENGAGED

NOT ENGAGED

ACTIVELY DISENGAGED

ENGAGEMENT OVERALL ITEM GRANDMEAN		YOUR	SCHOOL		GALLUP OVERALL DATABASE
	C	URRENT	PAST	PASCO	(50TH)
GRANDMEAN (o	out of 5)	3.85	3.85	3.86	4.06
	n =	71	78	6,648	

YOUR SCHOOL

ITEM RESPONSES	TOTAL N	EXT. DISSATISFIED STRONGLY DISAGREE % 1
Qoo. How satisfied are you with your organization as a place to work?	71	7 20 42 30
Qo1. I know what is expected of me at work.	71	13 41 44
Qo2. I have the materials and equipment I need to do my work right.	71	6 18 45 30
Qo3. At work, I have the opportunity to do what I do best every day.	71	13 27 24 35
Qo4. In the last seven days, I have received recognition or praise for doing good work.	68	10 24 21 15 31
Qo5. My supervisor, or someone at work, seems to care about me as a person.	70	14 26 53
Qo6. There is someone at work who encourages my development.	71	10 30 30 27
Q07. At work, my opinions seem to count.	71	6 13 25 32 24
Qo8. The mission or purpose of my organization makes me feel my job is important.	71	10 24 28 35
Qo9. My associates or fellow employees are committed to doing quality work.	71	6 15 28 49
Q10. I have a best friend at work.	69	13 9 16 26 36
Q11. In the last six months, someone at work has talked to me about my progress.	71	8 6 14 44 28
Q12. This last year, I have had opportunities at work to learn and grow.	71	7 15 32 42

⁻ No data available

^{*} Data suppressed due to n size

[•] Item data % 1 - % 4 not shown when n < 10, % 5 and means when n < 5. Workgroup data not shown to protect confidentiality.

^{↑↓} Meaningful growth or decline (0.20 mean change)

EMPLOYEE ENGAGEMENT ADDITIONAL ITEMS

ADDITIONAL ITEMS	YOUR CURRENT	R SCH	OOL PAST	PASCO	GALLUP OVERALL DATABASE (50TH)
n =	71		78	6,648	
My team takes time to reflect on and discuss how we can make things better.	3.92		3.94	4.01	4.00
There is cooperation between my team and other teams with whom I work.	3.89	\uparrow	3.65	3.86	4.00
My organization has systems in place to encourage collaboration.	4.11		4.19	3.97	3.50
At work, I have a lot of strong personal partnerships.	3.65		3.69	3.71	-
The leadership of Pasco County Schools makes me enthusiastic about the future.	3.14		3.19	3.10	3.70

ITEM RESPONSES

My team takes time to reflect on and discuss how we can make things better.

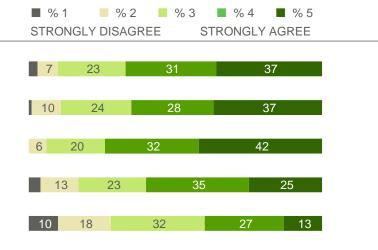
There is cooperation between my team and other teams with whom I work.

My organization has systems in place to encourage collaboration.

At work, I have a lot of strong personal partnerships.

71

The leadership of Pasco County Schools makes me enthusiastic about the future.



YOUR SCHOOL

⁻ No data available

^{*} Data suppressed due to n size

[•] Item data % 1 - % 4 not shown when n < 10, % 5 and means when n < 5.

^{↑↓} Meaningful growth or decline (0.20 mean change)

STUDENT ENGAGEMENT

YOUR SCHOOL

The involvement in and enthusiasm for school.

62% ENGAGED 22% NOT ENGAGED 15%

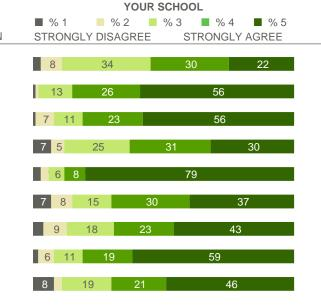
ACTIVELY DISENGAGED

				YOUR S	CHOOL			
ENGAGEMENT GRANDMEAN	5th	6th	7th	8th	9th	10th	11th	12th
BY GRADE	4.05	-	-	-	-	-	-	-

ENGAGEMENT OVERALL ITEM GRANDMEAN	YOUR CURRENT	SCH	OOL PAST	PASCO	OVERALL
GRANDMEAN (out of 5) n =	4.05 144	\downarrow	4.35 120	3.76 30,792	3.88 846,836
At this school, I get to do what I do best every day.	3.60	1	3.86	3.45	3.57
My teachers make me feel my schoolwork is important.	4.35	\downarrow	4.74	3.92	4.02
I feel safe in this school.	4.27		4.46	3.65	3.89
I have fun at school.	3.73	\downarrow	4.06	3.36	3.49
I have a best friend at school.	4.56		4.53	4.34	4.38
In the last seven days, someone has told me I have done good work at school.	3.81	\downarrow	4.09	3.52	3.63
In the last seven days, I have learned something interesting at school.	3.93	\downarrow	4.28	3.75	3.90
The adults at my school care about me.	4.27		4.45	3.71	3.86
I have at least one teacher who makes me excited about the future.	3.96	\downarrow	4.47	4.02	4.11

ITEM RESPONSES

TOTAL N At this school, I get to do what I do best every day. 149 My teachers make me feel my schoolwork is important. 151 I feel safe in this school. 152 I have fun at school. 150 I have a best friend at school. 149 In the last seven days, someone has told me I have done good work at 145 In the last seven days, I have learned something interesting at school. 148 The adults at my school care about me. 141 I have at least one teacher who makes me excited about the future. 147



⁻ No data available

^{*} Data suppressed due to n size

Numeric values shown when percentages are 5% or higher.

[•] Item data % 1 - % 4 not shown when n < 10, % 5 and means when n < 5.

^{↑↓} Meaningful growth or decline (0.20 mean change)

STUDENT HOPE

The ideas and energy students have for the future.

YOUR SCHOOL

43% HOPEFUL

30%

25%

DISCOURAGED

HOPE GRANDMEAN	
BY GRADE	

5th	6th	7th	8th	9th	10th	11th	12th
4.21	-	-	-	-	-	-	-

YOUR SCHOOL

HOPE OVERALL ITEM GRANDMEAN	YOUR CURRENT	SCHOOL PAST	PASCO	OVERALL
GRANDMEAN (out of 5)	4.21	4.35	4.14	4.24
n =	149	128	31,752	881,404
I know I will graduate from high school.	4.47	4.66	4.58	4.68
I have a great future ahead of me.	4.44	↓ 4.64	4.36	4.44
I can think of many ways to get good grades.	4.19	4.38	4.10	4.20
I have many goals.	4.07	4.14	4.12	4.22
I can find many ways around problems.	3.84	3.85	3.84	3.91
I have a mentor who encourages my development.	3.62	3.81	3.38	3.50
I know I will find a good job in the future.	4.43	4.59	4.32	4.41

ITEM RESPONSES

I know I will graduate from high school. 146

I have a great future ahead of me. 143

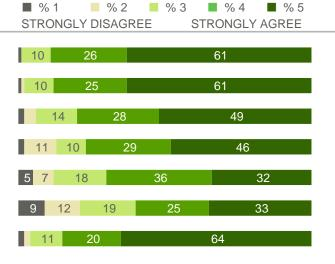
I can think of many ways to get good grades. 149

I have many goals. 147

I can find many ways around problems. 149

I have a mentor who encourages my development. 140

I know I will find a good job in the future. 145



YOUR SCHOOL

⁻ No data available

^{*} Data suppressed due to n size

[•] Item data % 1 - % 4 not shown when n < 10, % 5 and means when n < 5.

^{↑↓} Meaningful growth or decline (0.20 mean change)

ENTREPRENEURIAL ASPIRATION

The talent and energy for building businesses that survive, thrive, and employ others.

				YOUR S	CHOOL			
OVERALL GRANDMEAN	5th	6th	7th	8th	9th	10th	11th	12th
BY GRADE	2.37	-	-	-	-	-	-	-

ITEM GRANDMEAN	YOUR	R SCH	HOOL		
	CURRENT		PAST	PASCO	OVERALL
GRANDMEAN (out of 5)	2.37	\downarrow	2.58	2.25	2.42
n =	113		89	24,809	665,573
I will invent something that changes the world.	2.70		2.83	2.44	2.72
I plan to start my own business.	3.12		3.24	2.88	3.02
I am learning how to start and run a business.	2.45	\downarrow	2.67	2.22	2.39
I have my own business now.	1.51		1.61	1.49	1.55

ITEM RESPONSES		YOUR SCHOOL ■ % 1
	TOTAL N	STRONGLY DISAGREE STRONGLY AGREE
I will invent something that changes the world.	127	22 25 23 13 14
I plan to start my own business.	138	19 17 19 18 24
I am learning how to start and run a business.	142	35 21 18 14 11
I have my own business now.	140	73 11 9

⁻ No data available

^{*} Data suppressed due to n size

[•] Item data % 1 - % 4 not shown when n < 10, % 5 and means when n < 5.

^{↑↓} Meaningful growth or decline (0.20 mean change)

CAREER/FINANCIAL LITERACY

The information, attitudes and behaviors that students need to practice for healthy participation in the economy.

OV	ERALL	GR	AND	OME	AN
BY	GRADI	Ξ			

YOUR SCHOOL							
5th	6th	7th	8th	9th	10th	11th	12th
3.25	-	-	-	-	-	-	-

YOUR SCHOOL

ITEM GRANDMEAN	YOUR	SCHOOL		
	CURRENT	PAST	PASCO	OVERALL
GRANDMEAN (out of 5)	3.25	3.43	3.16	3.31
n =	131	106	29,173	799,459
I have a paying job now.	1.99	2.04	1.96	2.11
I am learning how to save and spend money.	3.96	3.85	3.59	3.76
I have a bank account with money in it.	2.96	↓ 3.16	3.14	3.22
I am involved in at least one activity, such as a club, music, sports, or volunteering.	4.30	↓ 4.54	3.96	4.11

ITEM RESPONSES TOTAL N TOTAL N STRONGLY DISAGREE Thave a paying job now. I am learning how to save and spend money. I have a bank account with money in it. Total N Total N STRONGLY DISAGREE STRONGLY AGREE Thave a bank account with money in it.

149

music, sports, or volunteering.

Numeric values shown when percentages are 5% or higher.

I am involved in at least one activity, such as a club,

⁻ No data available

^{*} Data suppressed due to n size

[•] Item data % 1 - % 4 not shown when n < 10, % 5 and means when n < 5.

^{↑↓} Meaningful growth or decline (0.20 mean change)

PURPOSE AND SURVEY METHODOLOGY

The mission of the Pasco County Schools is "To provide a world-class education for all students." Achieving this mission requires that PCS is aware of the perceptions of employees and students, and that each employee and student see PCS as a great place to work and learn. PCS launched a partnership with Gallup in 2013 to measure employee and student perceptions and uses this information to make further progress toward achieving the PCS mission.

Based on more than four decades of research, Gallup has identified definitive employee attitudes that correspond with the most successful workplaces. Employee engagement — involvement with and enthusiasm for work — is measured by Gallup in a 12-question employee survey. An employee's level of engagement links to various school outcomes, including employee retention, parent engagement, student retention, and student achievement. The employee engagement survey was conducted online from Oct. 10 through Oct. 24, 2016, with 6,648 PCS employees registering their opinions (69% response rate).

The Gallup Student Poll is a 24-question survey that measures the hope, engagement, and entrepreneurial aspiration, financial literacy of students in grades 5-12. Research supports the idea that hope (ideas and energy for the future) and engagement (involvement with and enthusiasm for school) are actionable targets linked to student achievement, retention, and future employment. The Gallup Student Poll was conducted online during the school day from Sep. 26 through Oct. 28, 2016, with over 32,750 PCS students completing the survey.

Both of these surveys have yielded a wealth of data designed to inform PCS improvement efforts. Gallup has provided presentations for executive staff, principals, and central office managers. Gallup coaches and principals have had one-on-one conversations. Ongoing dialogue will continue with teams of employees across PCS as we continue to leverage insights from these data to drive success.

The results provide a comprehensive view of school-level data collected from the employee and student surveys. Please note the following:

- O The employee survey results are reported at the school level, and also include the PCS districtwide results.
- O The student survey results are shown at the school level, and also include PCS level-alike reports (e.g., all PCS high schools). The Gallup 2016 database results (a convenience sample of over 911,150 students from around the nation) are also presented.
- O The student survey is only available for students in grades 5-12. Although survey participation in the elementary schools is limited to students in the upper grades, discussions about student hope, engagement, entrepreneurial aspirations, and career/financial literacy apply to all students.
- O School leaders are encouraged to approach the action planning process with school improvement needs and responses of both employees and students in mind. Many of the best examples of school leaders building great places to work and learn rely on integrating relatively simple actions into daily conversations.

These data are at the foundation of many important discussions and actions being taken throughout PCS. We look forward to leveraging insights from these results as we work to achieve our important mission.

ACTION PLANNING		
EMPLOYEE ENGAGEMENT		
Items our school will invest in are	:	
Actions we will take:		When:
STUDENT ENGAGEMENT	STUDENT HOPE	ENTREPRENEURIAL ASPIRATION AND CAREER/FINANCIAL LITERACY
Items our school will invest in are:	Items our school will invest in are:	Items our school will invest in are:
Actions we will take:	Actions we will take:	Actions we will take:
When:	When:	When: